

# 5-BEDROOM PREMIUM

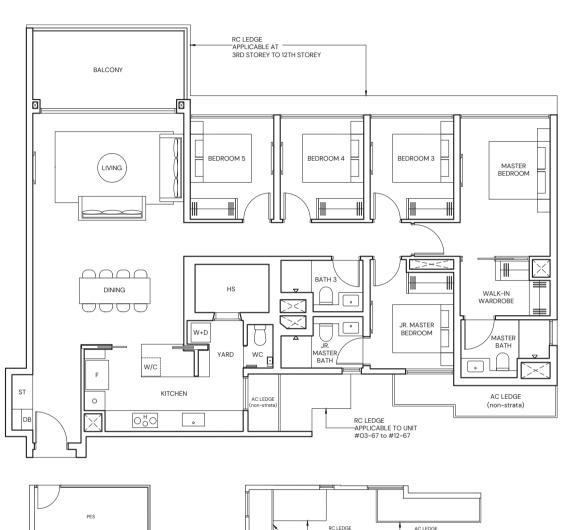
#### TYPE E1

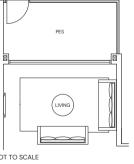
### 156 sqm / 1679 sqft


BLK 13 #03-67 to #12-67 BLK 21 #03-100\* to #12-100\*

## TYPE E1(p) 156 sqm / 1679 sqft

BLK 13 #02-67 BLK 21 #02-100\*



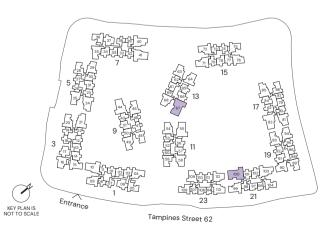




NOT TO SCALE

#### \* Mirrored Unit

Area includes Private Enclosed Space (PES) or Balcony, where applicable. All AC ledges and RC ledges (non-load bearing) are excluded from strata area. The plans are subjected to change as may be required by relevant authorities. All areas and measurements stated herein as approximate and subject to final survey.



96 97